TAUD Rate Survey 2023





Our Special Thanks

- Mike Adams Water Authority of Dickson County
- Bruce Giles First Utility District of Knox County
- Drexel Heidel West Knox Utility District
- Allen Joslyn Big Creek Utility District
- Jay Mullin Eastside Utility District
- Al Scott South Blount County Utility District



Survey & Participant Details



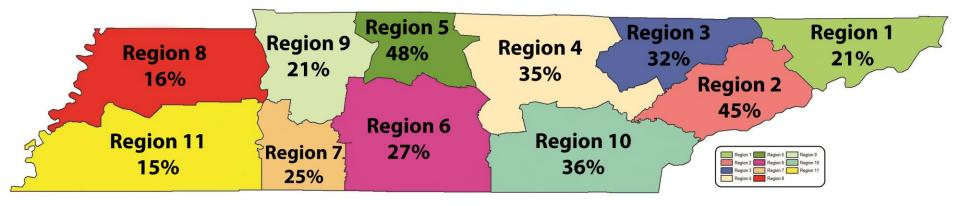


Requested Information

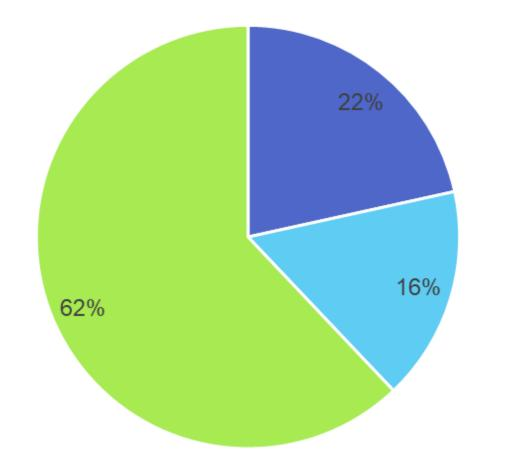
- Number of Meters
- Miles of Line
- Date of Most Recent Rate Change
- Type of Source (Ground, Surface, Purchase)
- Annual Volume (Water Sold)
- Current Rates

Participants

- 116 Total
- 73 Districts 36% participation
- 43 Municipalities 20% participation

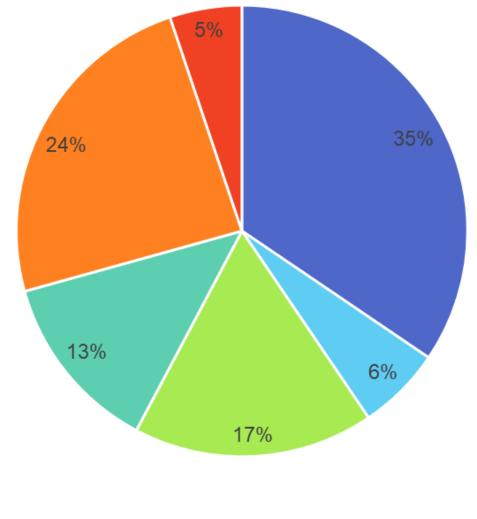


Type of Rate



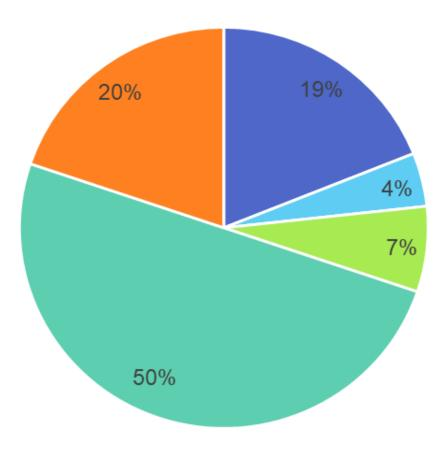
Declining Block Rate
Increasing Block Rate
Flat Rate

Usage Included in Customer Charge



■ 0 ■ <1000 ■ 1000 ■ 1500 ■ 2000 ■ 2000+

Years Since Last Rate Change



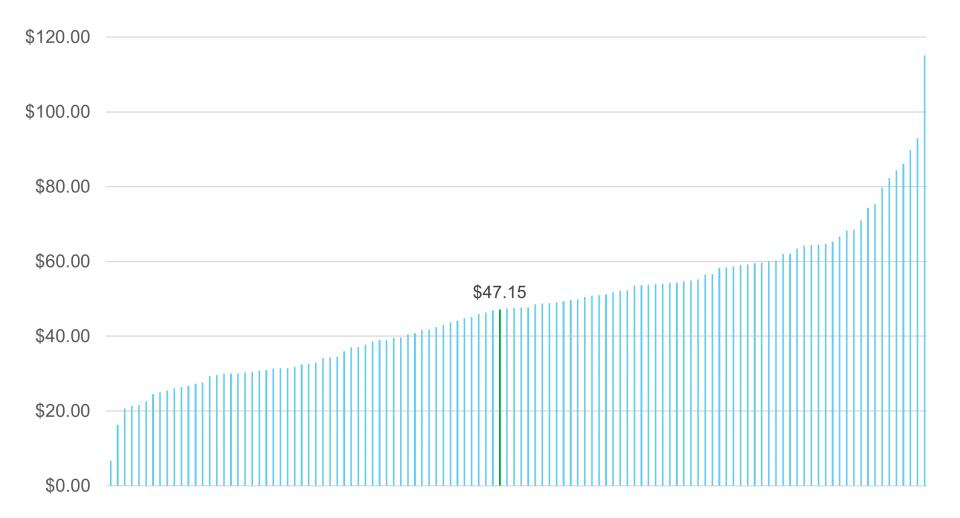
4 years+ 3 years 2 years 1 year Within the past 6 months

Survey Results

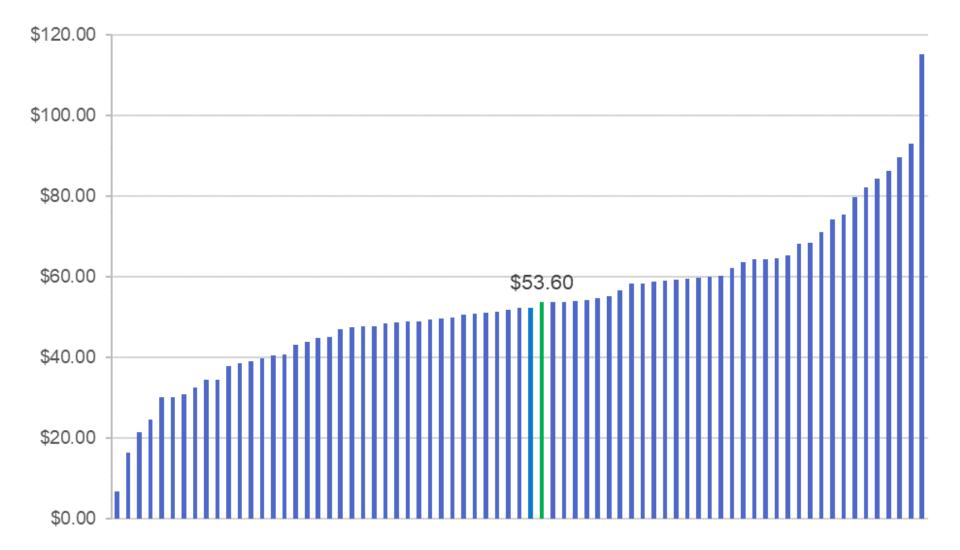




Rate for 5,000 Gallons



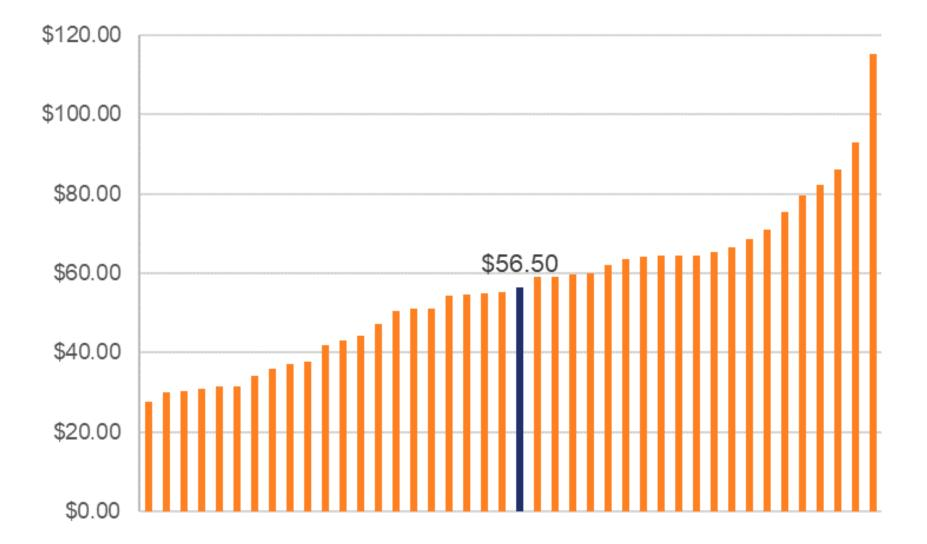
Rate for 5,000 Gallons - Districts



Rate for 5,000 Gallons - Municipalities



Rate for 5,000 Gallons – Small Utility (Less than 2,900 meters)



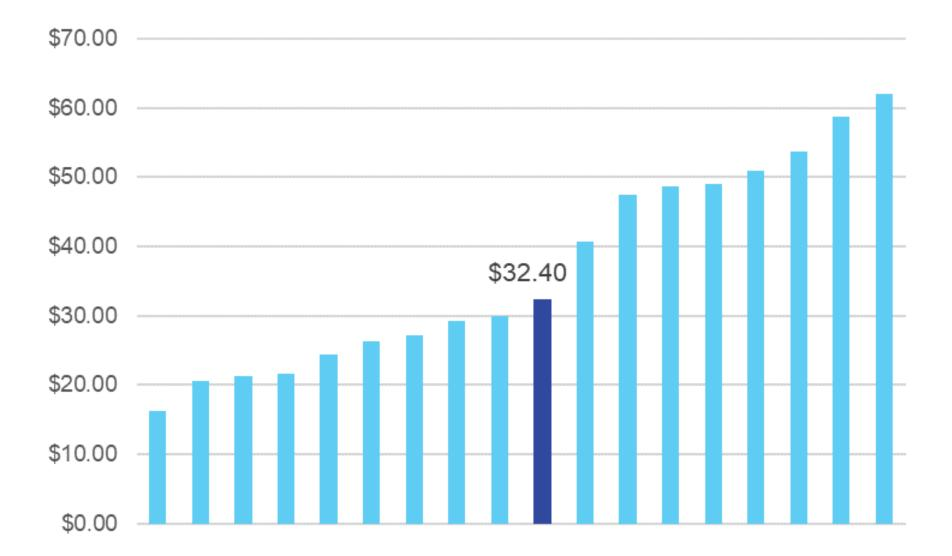
Rate for 5,000 Gallons – Medium Utility (2,900-6,999 meters)



Rate for 5,000 Gallons – Large Utility (7,000-14,999 meters)



Rate for 5,000 Gallons – Very Large Utility (at least 15,000 meters)



Average Rate of 5,000 Gallons for Each Region





Thanks for your time!

Jim Marshall | Principal jim.marshall@jacksonthornton.com

334.451.2196

Sarah Chandler | Principal sarah.chandler@jacksonthornton.com 334.224.9783

QR Code for Survey





QR Code for Presentation



